

ISSN (Online) 2394-2320

International Journal of Engineering Research in Computer Science and Engineering (IJERCSE) Vol4, Issue 6, June 2017

Detection of Impurity in Liquids Using Electronic Sensor Based System with Infrared Camera and The Real Time Monitoring of Water Qualityin IoT Environment

^[1] Sanjana U Neralkatte, ^[2] Nittayashree S, ^[3] Roja K R, ^[4] Shilpa K, ^[5] Sushma G S ^[2] Asstprofeesor Dr. Ambedkar Institute of Technology

Abstract— This paper is based on new enhancement technique for infrared images which integrates the benefits of additive wavelet transformation and homomorphic image processing. The main motive behind this technique is to decompose the images into subbands in an additive fashion and the principle adopted to implement the same is using additive wavelet transform which produces the image as an addition of subbands of the same resolution. Drinking water varies from place to place, depending on the condition of the source water from which it is drawn and the treatment it receives, but it must meet EPA regulation. The traditional method of testing Turbidity, PH & Temperature is to collect samples manually and then send them to laboratory for analysis. However, it has been unable to meet the demands of water quality monitoring today. So a set of Monitoring of Turbidity, PH & Temperature of Water quality has been developed. The system consists of Turbidity, PH & Temperature sensor of water quality testing, single-chip microcontroller data acquisition module, information transmission module, monitoring center and other accessories. Turbidity, PH & Temperature of water are automatically detected under the control of single chip microcontroller all day. The single chip gets the data, and then processes and analyzes them. If the water quality is abnormal, the data will be sent to monitoring center and alert the public at the same time

Keywords— Wavelet transform, Homomorphic processing, illumination component, reflectance component, subband, pH sensor, Turbidity Sensor, Temperature Sensor

I. INTRODUCTION

Electronic Tongue and Electronic nose system provides more services in various fields such as environmental monitoring, foodscience, and point of care business. The concept of electronic tongues is more recent, and much less researchhas been undertaken on the development of liquid sensors and classification algorithms.By combining sensor systems e.g. Electronic noses and tongues together with a enhanced image processing techniques, the classification accuracy can be increased.

With the rapid development of the economy, more and more serious problems of environment arise. Water pollution isone of these problems. Routinely monitored parameters of water quality are temperature, pH, turbidity, conductivity,dissolved oxygen (DO), chemical oxygen demand (COD), biochemical oxygen demand (BOD), ammonia nitrogen,nitrate, nitrite, phosphate, various metal ions and so on. The most common method to detect these parameters is tocollect samples manually and then send them to laboratory for detecting and analyzing. This method wastes too muchman power and material resource, and has the limitations of the samples collecting, long-time analyzing, the aging of experiment equipment and other issues. Sensor is an ideal detecting device to solve these problems. It can convert nopower information into electrical signals. It can easily transfer process, transform and control signals, and has manyspecial advantages such as good selectivity, high sensitivity, fast response speed and so on. According to these characteristics and advantages of sensors, Monitoring of Turbidity, PH & Temperature of Water is designed and developed. The following will be the steps under taken for theresearch work,

• Detailed study of the concept, application and implementation of sensor networks.

• To design and develop an electronic sensorbased system that can extract the informationabout the properties of the liquid.

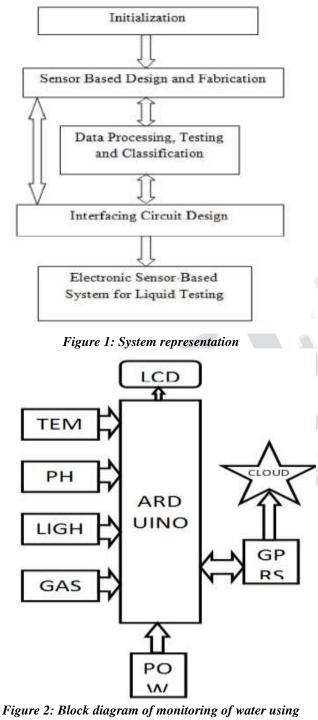
• Identify and analyse the effect using sensorbased system, due to the liquid or any otheringredients present in liquid.

• PC interface will be developed for online testingand monitoring. Evaluation results will be made available on display, displaying the quality of liquid under test.



International Journal of Engineering Research in Computer Science and Engineering (IJERCSE)

Vol4, Issue 6, June 2017



various sensors.

Image enhancement has became a very popular fieldin image processing . The main aim of Enhancementis to improve the visual quality of image and this isachieved by reinforcing edges and smoothing the flatareas. Several researches have adopted varioustechniques in past such as simple filtering , adaptivefiltering , wavelet de-noising , homomorphicenhancement etc.,[8-15] and all these techniquesconcentrate on reinforcing the details of the imagesto be enhanced.Apart from all these techniques mentioned above , anew technique that is Infrared image processing hasemerged for the evolution of night vision cameras.

This technique has various advantages such as this technique has applications in thermal medical imaging.With the evolution of night vision cameras, more researches are being performed in infrared image enhancement for information extraction from these images. Due to the absence of appropriate amount of light required for imaging , these images have a special nature of large black areas and small details . Hence, the main objective is to reinforce the details to get as much details as possible. The enhancement of infrared images is slightly different from traditional image enhancement because his infrared image have large black areas and smalldetails. So, our proposed methodology aims atseparating the details in different subbands and processing each subband separately. It is found that additive wavelet transform is a verypowerful tool in image decomposition and the detailscan be separated into the higher frequency subbands if the images is decomposed using the additivewavelet transform. In addition to all these we also use the homomorphicenhancement algorithm for transforming these detailsto illumination and reflectance components and then he reflectance components are amplified showing thedetails clearly. In the final step, to get an enhancedinfrared image with much more detail, a performed.The waveletreconstruction process is enhancement of infrared images is slightlydifferent from traditional image enhancement because his infrared image have large black areas and smalldetails. So, our proposed methodology aims atseparating the details in different subbands and processing each subband separately. It is found that additive wavelet transform is a verypowerful tool in image decomposition and the detailscan be separated into the higher frequency subbands, if the images is decomposed using the additivewavelet transform.In addition to all these we also use the homomorphicenhancement algorithm for transforming these detailsto illumination and reflectance components and then he reflectance components are amplified showing the details clearly. In the final step, to get



International Journal of Engineering Research in Computer Science and Engineering (IJERCSE)

Vol4, Issue 6, June 2017

an enhanced infrared image with much more detail, a wavelet reconstruction process is performed.

II. ADDITIVE WAVELET TRANSFORM

The main role of additive transform is that decomposes an image into the subbands using the "a' trous" filtering approach in several consecutivestages. The low pass filter is used in this process .Each difference between filter outputs of two consecutive stages is a subband of the original image.We can use these subbands for further processing using homomorphic enhancement.

III. HOMOMORPHIC IMAGE ENHANCEMENT

An Image can be represented by the following equation which is a product of a tow component :

 $f(n1, n2) = i(n1, n2) r(n1, n2) \dots (2)$

where the obtained image pixel is given by f(n1, n2) and i(n1, n2) is the light illumination incident on the object to be imaged and r(n1, n2) is the reflectance of that object.

It is known that light falling on all objects isapproximately the same therefore due to this theillumination is approximately constant and the onlychange between the object images is in the reflectance component. The above mentioned equation 2 can be changed toaddition process from multiplication process by applying logarithmic process to equation 2 and thenew equation form by applying the same is asfollows:

log(f(n1, n2)) = log(i((n1, n2)) + log(r(n1, n2)) ... (3)As shown in the above equation the first term hassmaller

As shown in the above equation the first term hassmaner variations but the second term has largevariations as it corresponds to the reflectivity of the object to be imaged. We can reinforce the image details by attenuating the first term and reinforcing the second term in equation (3).

IV. PROPOSED APPROACH

In this approach , firstly the image is decomposedinto subbands using the additive wavelet transformand then each subband is processed separately usingthe homomorphic approach to reinforce its details andby this way we merge the benefits of the abovementionedtechniques. In the experimental setup weconnect twenty infrared Light emitting diode (IRLED's) across camera and when this IR LED's is ONhuman eye cannot detect this but it can be easilycaptured by Camera.

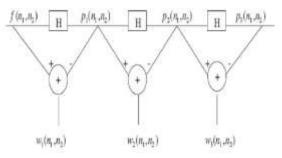


Figure 3: Additive wavelet decomposition.

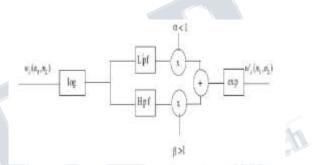


Figure 4: Homomorphic processing of subbands, i=1, 2, 3.

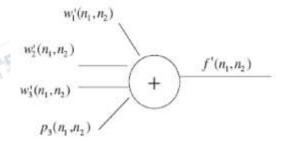


Figure 5: Wavelet Reconstruction.

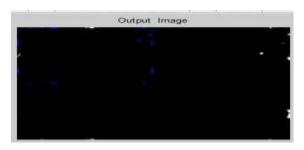
SIMULATION RESULTS



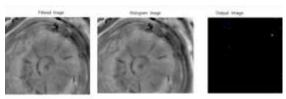


International Journal of Engineering Research in Computer Science and Engineering (IJERCSE)

Vol4, Issue 6, June 2017




Water sample -1



Water sample-2

HARDWARE MODULE



V. CONCLUSION

This paper draws our attention to a new approach for infrared image enhancement. This approach clubs the additive wavelet transform and the homomorphic enhancement features. Each infrared image subbands are subjected to homomorphic processing separately. To reconstruct an enhanced image these subbands are merged again. The results obtained using this algorithm reveal its ability to enhance infrared images.

REFERENCES

- Malin Lindquist and Peter Wide," Virtual Water Quality Tests with an electronic Tongue", 2013 IEEE.
- Marina Cole, Gurmikh s. Sehra, Julian W. Gardner, Vijay K. Varadan,"Fabrication and Testing of smart Tongue Devices for
- liquid Sensing", 2011 IEEE.
- Linn Robertson and Peter Wide, "Analysing Bacteriological Growthusing Wavelet Transform", 2009 IEEE.
- Xuan Sun, Changsheng Ai, Yuzhen Ma " Milk Quality Automation Detecting Technology Based on Dynamic Temperature" 2008 IEEE.
- "An Electronic Tongue System Design Using Ion Sensetive Field Effect Transistors and Their Interfacing Circuit Techniques", Chung Huang Yang, Wen Yaw Chung, Jung Lung Chiang, 2008 IEEE.